

Oct 01, 2016 - Dec 31, 2016

The Twitter Profiles Report gives you insight on all social activity across your Twitter accounts using a blend of Twitter's metrics and proprietary metrics of our own.

Twitter Activity Overview





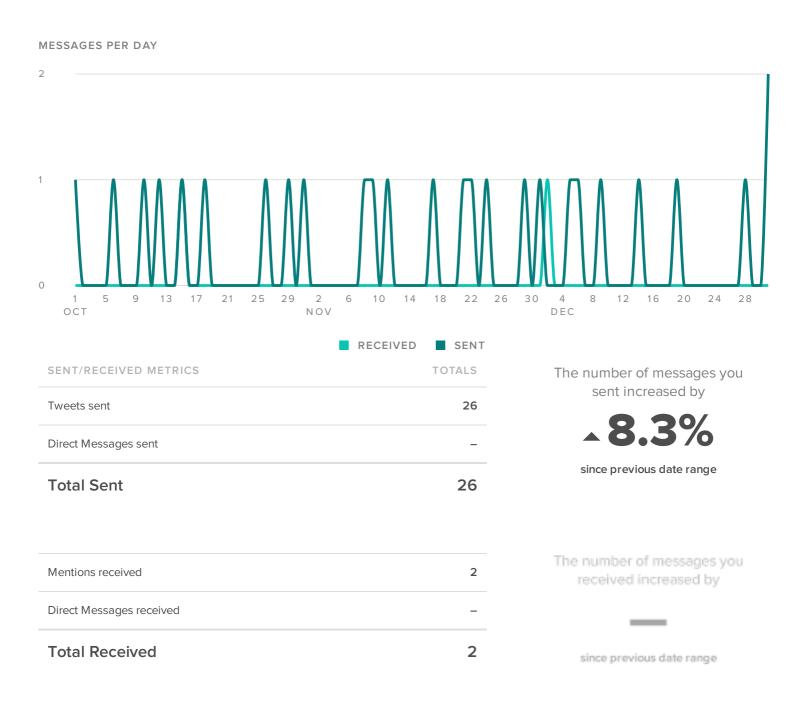


LINK CLICKS

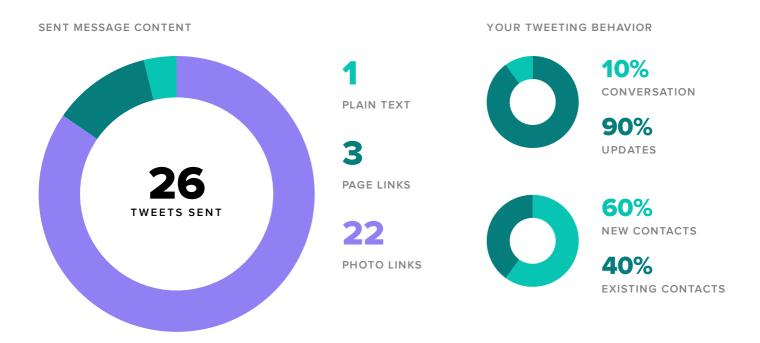
Audience Growth

AUDIENCE GROWTH, BY DAY 2 1 0 1 5 9 13 17 21 25 29 2 6 10 14 18 22 26 30 4 8 12 16 20 24 28 NOV DEC OCT NEW FOLLOWER ALERTS ACTUAL FOLLOWERS GAINED FOLLOWER METRICS TOTALS Total followers increased by **- 5.0% Total Followers** 147 New Follower alerts 17 since previous date range 7 Actual Followers gained People that you followed 24

Posts & Conversations

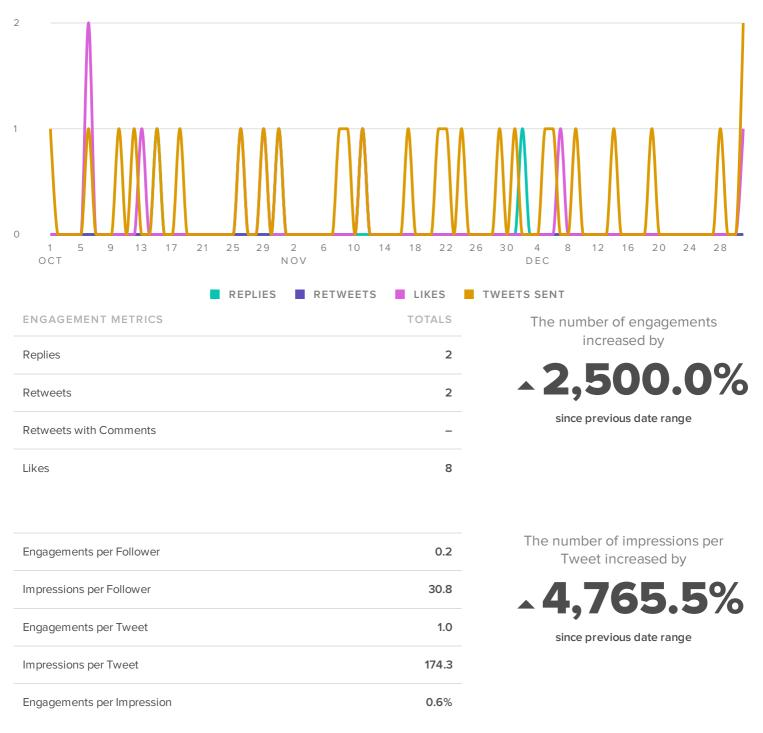


Your Content & Engagement Habits

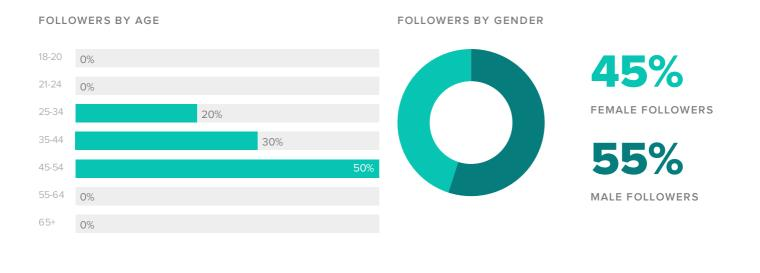


Audience Engagement

ENGAGEMENT COUNT



Audience Demographics



Men between ages of **45-54** appear to be the leading force among your recent followers.

Twitter Stats by Profile

Twitter Profile	Total Followers	Follower Increase	Tweets Sent	Impressions	Impressions per Follower	Engagements	Engagements per Follower	Retweets	Clicks
CJ_Oncology	147	100.0%	26	4,533	30.84	26	0.18	2	1