

Facebook Pages Report for Cutting Edge Integrative Pain Centers

Jun 01, 2017 - Aug 31, 2017

The Facebook Report gives you insight on all social activity across your Facebook accounts using a blend of Facebook Insights and proprietary metrics of our own.

Facebook Activity Overview

• 24,581 Impressions

1,897

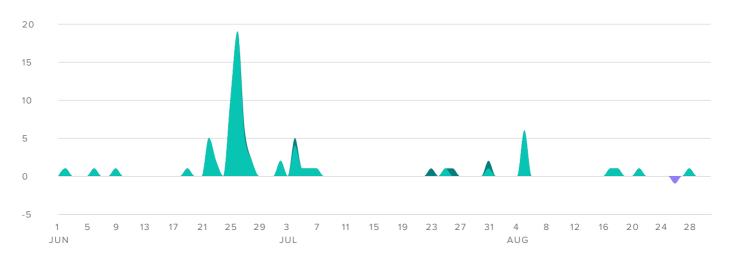
Post Engagements

212 Link Clicks

Audience Growth

LIKES BREAKDOWN, BY DAY

Audience Growth Metrics



PAID LIKES

UNLIKES

Totals

ORGANIC LIKES

Total Fans72Paid Likes5Organic Likes68Unlikes1Net Likes72

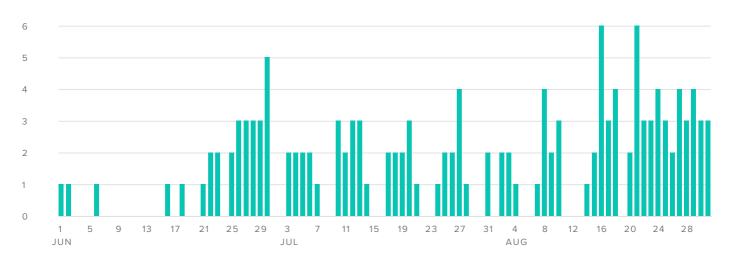
Total fans increased by

-100.0%

since previous date range

Publishing Behavior

POSTS, BY DAY



POSTS SENT

Publishing Metrics	Totals
Photos	5
Videos	1
Posts	137
Total Posts	143

The number of posts you sent increased by

-7,050.0%

since previous date range

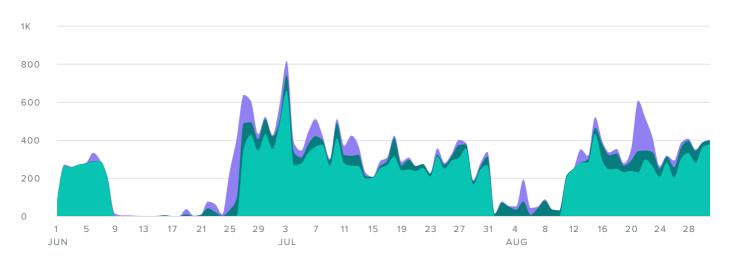


Top Posts, by Engagement

Post		Reactions	Comments	Engagement 🔻	Reach
CUTTING EDGE	Cutting Edge Integrative Pain Centers We are currently exploring treatment options that use neurofeedback and this therapy. If you have interest, please contact us! Magnet Therapy a New and Innovative way to treat pain with Fibromyalgia (Post) August 29, 2017 2:30 pm	-	-	50.0%	2
CUTTING IDEE	Cutting Edge Integrative Pain Centers One of our integrative partners, provides yoga class for pain twice a week Yoga (Post) August 27, 2017 11:00 am	1	-	50.0%	2
CUTTING EDGE	Cutting Edge Integrative Pain Centers This Powerful New Painkiller Could Be The Unexpected Ticket to Replacing Opioids (Post) August 18, 2017 4:28 am	-	-	40.0%	5
CUTTING EDGE	Cutting Edge Integrative Pain Centers The monthly happenings of one of our integrative partners August Newsletter theawakeningrealm (Post) July 31, 2017 6:30 am	2	-	30.0%	10
CUTTING EDGE	Cutting Edge Integrative Pain Centers An integrative approach may be the best of all worlds. Let us help put that approach together for you! Yoga as effective as physical therapy for low back pain (Post) August 04, 2017 6:30 am	3	-	25.0%	12

Page Impressions

PAGE IMPRESSIONS, BY DAY



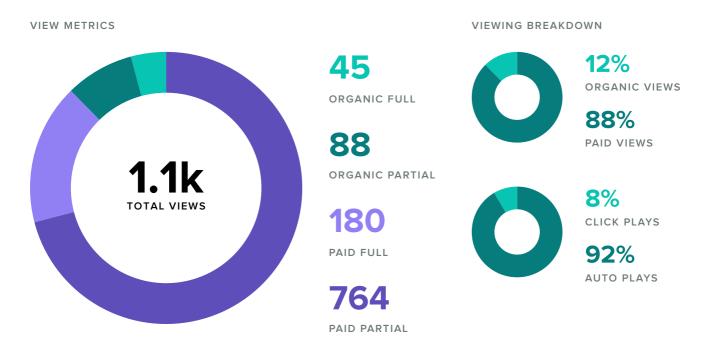
	PAID	ORGANIC	VIRAL
Impressions Metrics			Totals
Organic Impressions			3,067
Viral Impressions			3,026
Paid Impressions			18,488
Total Impressions			24,581
Users Reached			17,663

Total Impressions increased by

175,478.6%

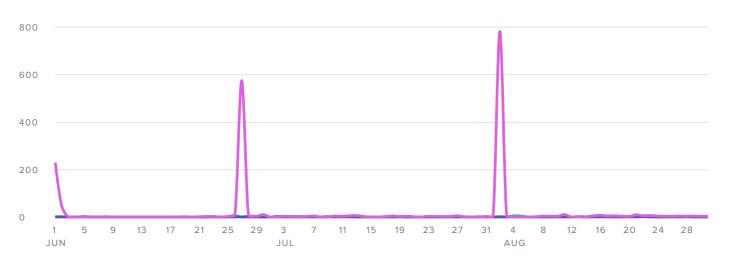
since previous date range

Video Performance



Audience Engagement

AUDIENCE ENGAGEMENT, BY DAY



COMMENTS

Action Metrics	Totals
Reactions	81
Comments	3
Shares	1,813
Total Engagements	1,897

REACTIONS

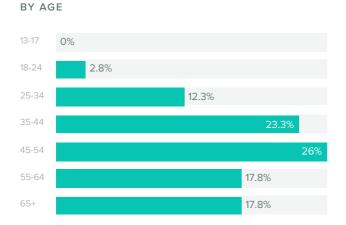
Total Engagements increased by

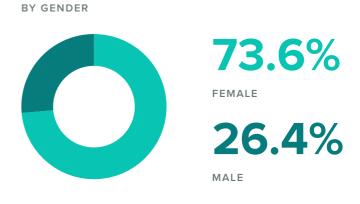
94,750.0%

since previous date range

Demographics







Women between the ages of 45-54 appear to be the leading force among your fans.

Top Countries

United States

Top Cities

Elkhart, IN	28
Goshen, IN	6
South Bend, IN	6
Chicago, IL	5
Granger, IN	4



Facebook Stats by Page

Facebook Page	Total Fans	Fan Increase	Posts Sent	Impressions	Impressions per Post	Engagements	Engagements per Post	Link Clicks
Cutting Edge Integrati	72	100.00%	143	24,581	172	1,897	13.3	212